## Courtyard Surgery Patient Survey 2015

Number of Responses: 28

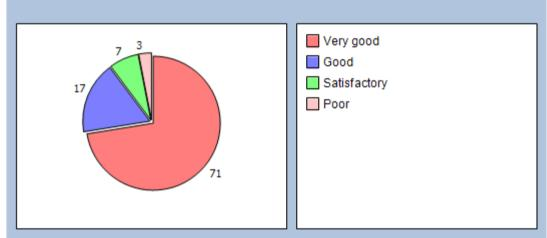
We would be grateful if you would complete this survey about your doctor and general practice. They want to provide the highest standard of care. A summary from this survey will be fed back to them to help them identify areas for improvement. Your opinions are very valuable. Please answer ALL the questions you can. There are no right or wrong answers and your doctor will NOT be able to identify your individual answers. Thank you.

## **About Your Visit to the GP**

## How good was the GP at

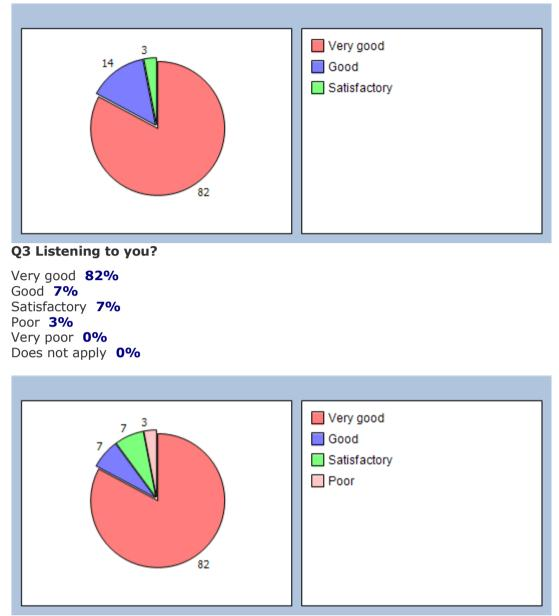
#### Q1 Putting you at ease?

Very good **71%** Good **17%** Satisfactory **7%** Poor **3%** Very poor **0%** Does not apply **0%** 



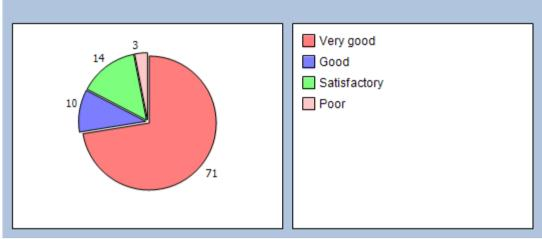
#### Q2 Being polite and considerate?

Very good **82%** Good **14%** Satisfactory **3%** Poor **0%** Very poor **0%** Does not apply **0%** 



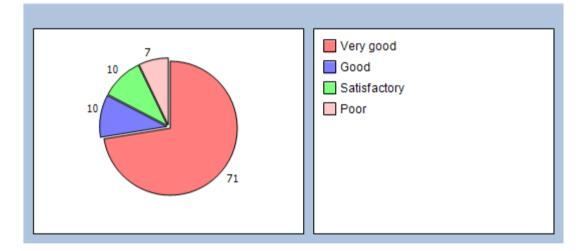
#### Q4 Giving you enough time?

Very good **71%** Good **10%** Satisfactory **14%** Poor **3%** Very poor **0%** Does not apply **0%** 



#### Q5 Assessing your medical condition?

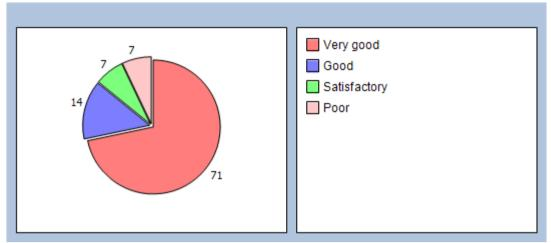
Very good **71%** Good **10%** Satisfactory **10%** Poor **7%** Very poor **0%** Does not apply **0%** 



## How good was the GP at:

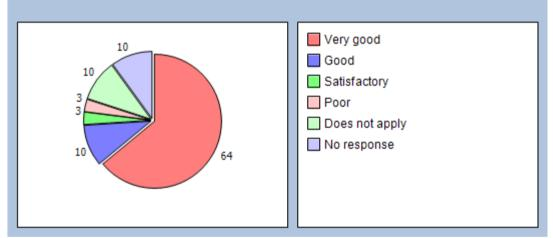
#### Q6 Explaining your condition and treatment?

Very good **71%** Good **14%** Satisfactory **7%** Poor **7%** Very poor **0%** Does not apply **0%** 



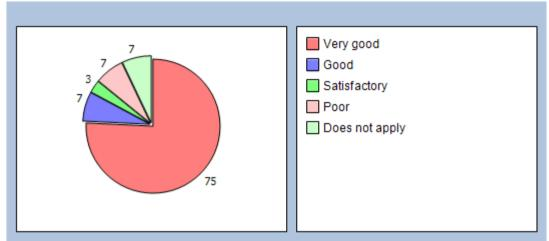


Very good **64%** Good **10%** Satisfactory **3%** Poor **3%** Very poor **0%** Does not apply **10%** No response **10%** 



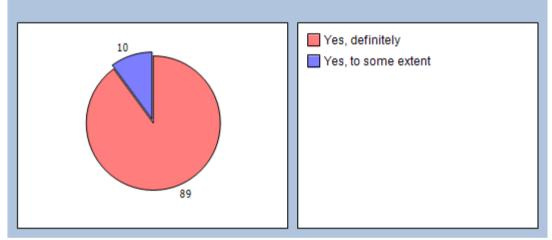


Very good **75%** Good **7%** Satisfactory **3%** Poor **7%** Very poor **0%** Does not apply **7%** 



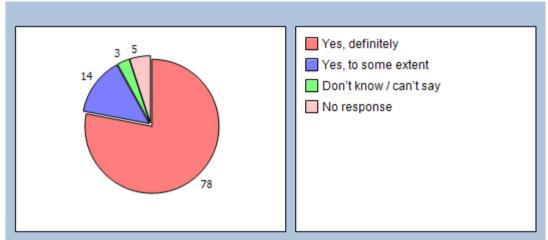


Yes, definitely **89%** Yes, to some extent **10%** No, not at all **0%** Don't know / can't say **0%** 



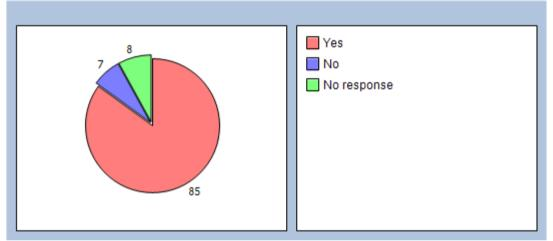
Q10 Did you have confidence that the doctor will keep your information confidential?

Yes, definitely **78%** Yes, to some extent **14%** No, not at all **0%** Don't know / can't say **3%** No response **5%** 







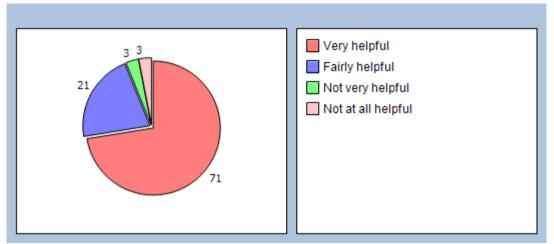


Please enter the name of the GP/Nurse you recently saw and add any additional comments:

## **About Receptionists and Appointments**

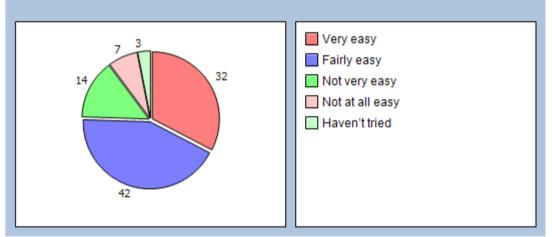
Q12 How helpful do you find the receptionists at your GP practice?

Very helpful **71%** Fairly helpful **21%** Not very helpful **3%** Not at all helpful **3%** Don't know **0%** 



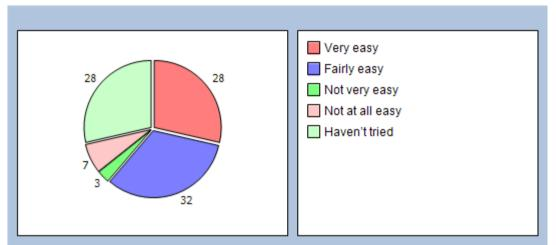


Very easy **32%** Fairly easy **42%** Not very easy **14%** Not at all easy **7%** Don't know **0%** Haven't tried **3%** 



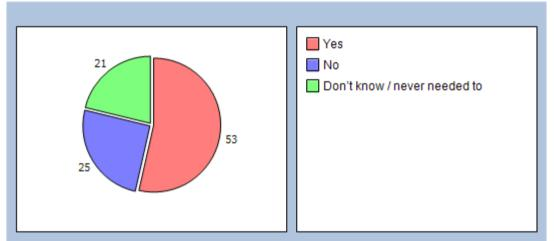


Very easy 28% Fairly easy 32% Not very easy 3% Not at all easy 7% Don't know 0% Haven't tried 28%



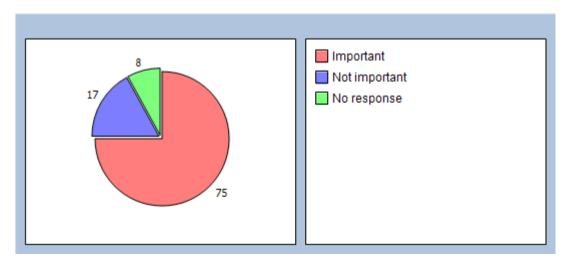


Yes **53%** No **25%** Don't know / never needed to **21%** 



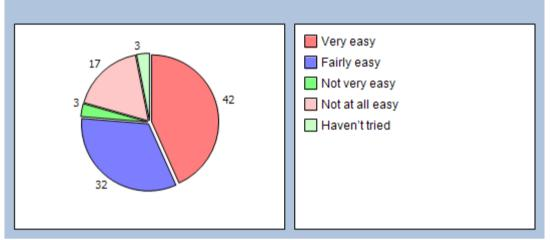
Q16 How important is it to you to be able to book appointments ahead of time in your practice?

Important **75%** Not important **17%** No response **8%** 



Q17 How easy is it to book ahead in your practice?

Very easy **42%** Fairly easy **32%** Not very easy **3%** Not at all easy **17%** Don't know **0%** Haven't tried **3%** 



Q18 How do you normally book your appointments at your practice? (please X all boxes that apply)

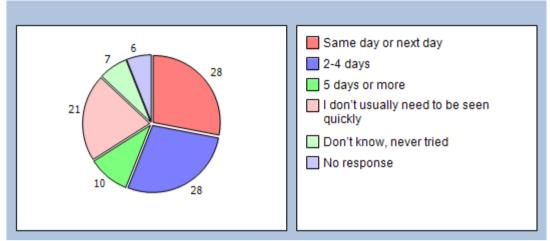
In person 35% By phone 71% Online 46% Doesn't apply 0% Q19 Which of the following methods would you prefer to use to book appointments at your practice? (please X all boxes that apply)

In person 25% By phone 82% Online 67% Doesn't apply 0%

#### Thinking of times when you want to see a particular doctor:

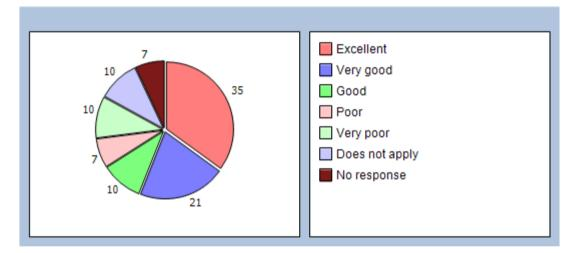
#### Q20 How quickly do you usually get seen?

Same day or next day **28%** 2-4 days **28%** 5 days or more **10%** I don't usually need to be seen quickly **21%** Don't know, never tried **7%** No response **6%** 





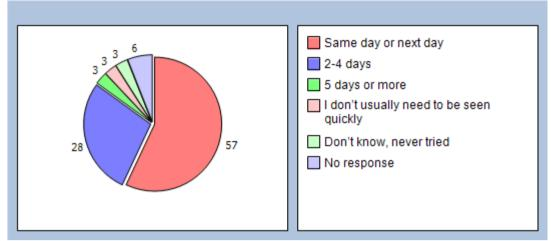
Excellent 35% Very good 21% Good 10% Satisfactory 0% Poor 7% Very poor 10% Does not apply 10% No response 7%



### Thinking of times when you are willing to see any doctor:

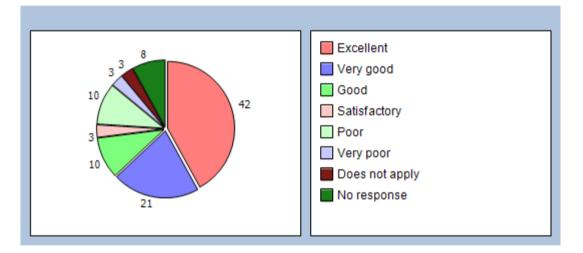
#### Q22 How quickly do you usually get seen?

Same day or next day **57%** 2-4 days **28%** 5 days or more **3%** I don't usually need to be seen quickly **3%** Don't know, never tried **3%** No response **6%** 





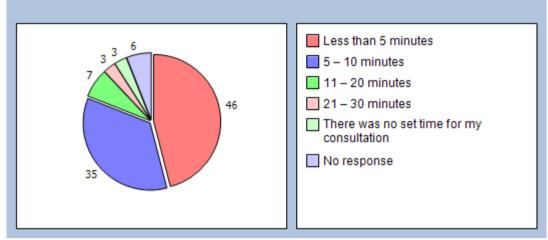
Excellent 42% Very good 21% Good 10% Satisfactory 3% Poor 10% Very poor 3% Does not apply 3% No response 8%



### Thinking of your most recent consultation with a doctor or nurse

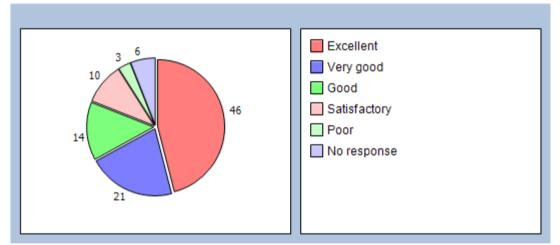
Q24 How long did you wait for your consultation to start?

Less than 5 minutes **46%** 5 - 10 minutes **35%** 11 - 20 minutes **7%** 21 - 30 minutes **3%** More than 30 minutes **0%** There was no set time for my consultation **3%** No response **6%** 



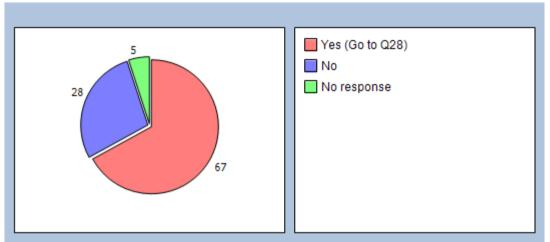


Excellent 46% Very good 21% Good 14% Satisfactory 10% Poor 3% Very poor 0% Does not apply 0% No response 6%





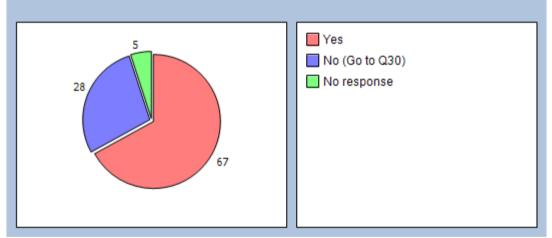
Yes (Go to Q28) **67%** No **28%** Don't know **0%** No response **5%** 



Q27 Which of the following additional opening hours would make it easier for you to see or speak to someone? (please X all boxes that apply)

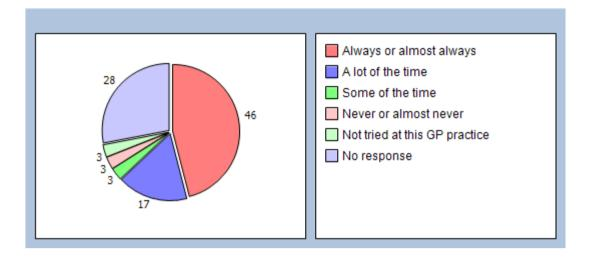
Before 8am 17% At lunchtime 10% After 6.30pm 28% On a Saturday 28% On a Sunday 21% None of these 10% Q28 Is there a particular GP you usually prefer to see or speak to?

Yes **67%** No (Go to Q30) **28%** There is usually only one doctor in my surgery (Go to Q30) **0%** No response **5%** 





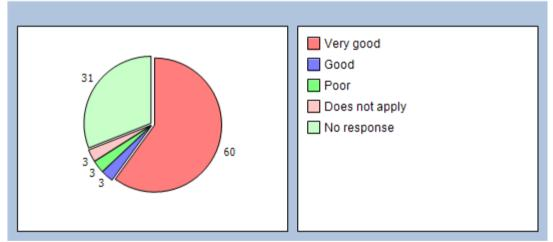
Always or almost always **46%** A lot of the time **17%** Some of the time **3%** Never or almost never **3%** Not tried at this GP practice **3%** No response **28%** 



## If you haven't seen a nurse in the last 6 months please go to Q37. How good was the Nurse you last saw at:

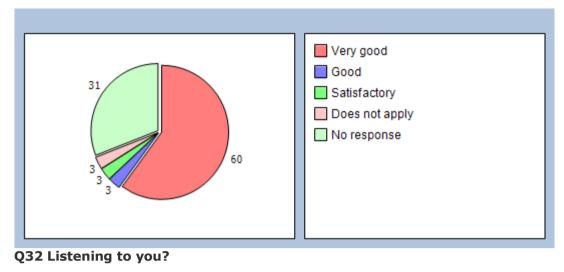
#### Q30 Putting you at ease?

Very good **60%** Good **3%** Satisfactory **0%** Poor **3%** Very poor **0%** Does not apply **3%** No response **31%** 

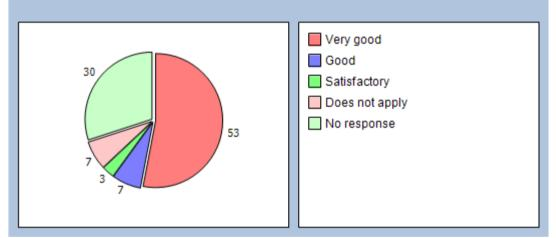




Very good **60%** Good **3%** Satisfactory **3%** Poor **0%** Very poor **0%** Does not apply **3%** No response **31%** 

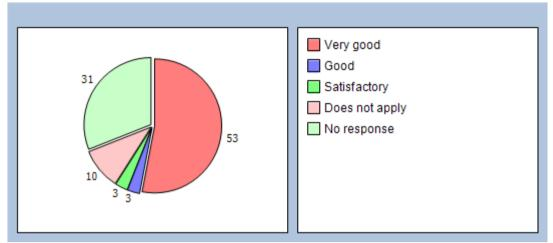


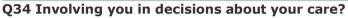
Very good **53%** Good **7%** Satisfactory **3%** Poor **0%** Very poor **0%** Does not apply **7%** No response **30%** 



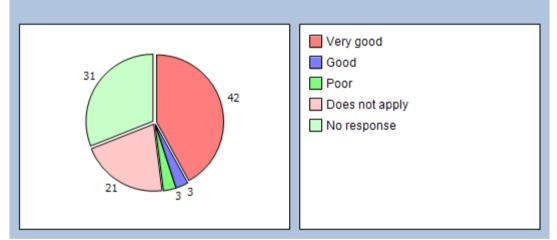


Very good **53%** Good **3%** Satisfactory **3%** Poor **0%** Very poor **0%** Does not apply **10%** No response **31%** 



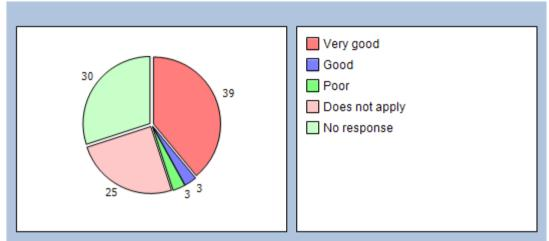


Very good 42% Good 3% Satisfactory 0% Poor 3% Very poor 0% Does not apply 21% No response 31%



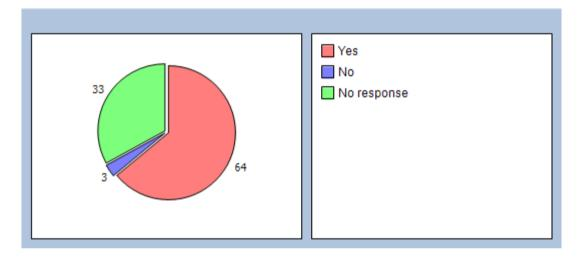


Very good **39%** Good **3%** Satisfactory **0%** Poor **3%** Very poor **0%** Does not apply **25%** No response **30%** 



Q36 Would you be completely happy to see this nurse again?

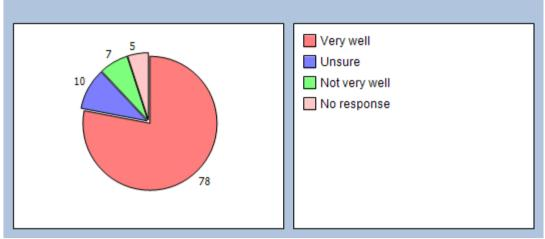




# Thinking about the care you get from your doctors and nurses overall, how well does the practice help you to:

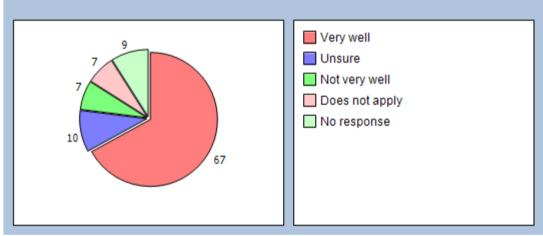
#### Q37 Understand your health problems?

Very well **78%** Unsure **10%** Not very well **7%** Does not apply **0%** No response **5%** 



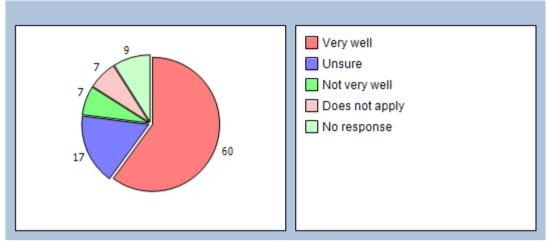
#### Q38 Cope with your health problems

Very well **67%** Unsure **10%** Not very well **7%** Does not apply **7%** No response **9%** 



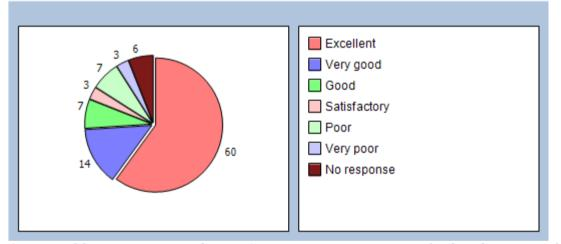
#### Q39 Keep yourself healthy

Very well **60%** Unsure **17%** Not very well **7%** Does not apply **7%** No response **9%** 



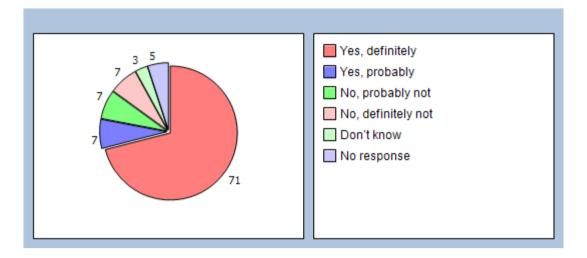


Excellent **60%** Very good **14%** Good **7%** Satisfactory **3%** Poor **7%** Very poor **3%** No response **6%** 



Q41 Would you recommend your GP surgery to someone who has just moved to your local area?

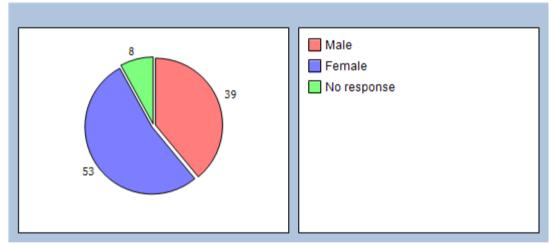
Yes, definitely **71%** Yes, probably **7%** No, probably not **7%** No, definitely not **7%** Don't know **3%** No response **5%** 



# It will help us to understand your answers if you could tell us a little about yourself

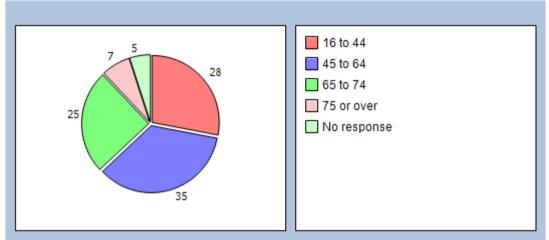
Q42 Are you ?

Male **39%** Female **53%** No response **8%** 



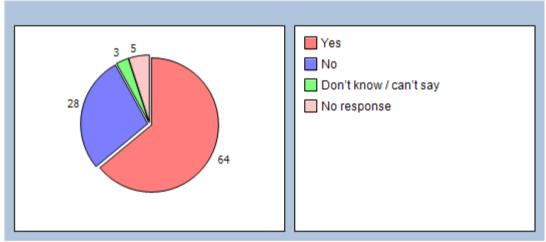
#### Q43 How old are you?

Under 16 0% 16 to 44 28% 45 to 64 35% 65 to 74 25% 75 or over 7% No response 5%



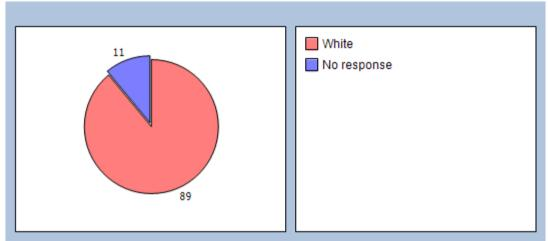


Yes **64%** No **28%** Don't know / can't say **3%** No response **5%** 



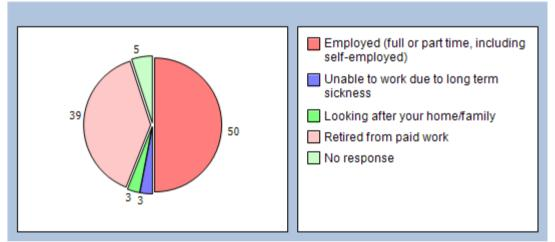


White **89%** Black or Black British **0%** Asian or Asian British **0%** Mixed **0%** Chinese **0%** Other ethnic group **0%** No response **11%** 



#### Q46 Which of the following best describes you?

Employed (full or part time, including self-employed) **50%** Unemployed / looking for work **0%** At school or in full time education **0%** Unable to work due to long term sickness **3%** Looking after your home/family **3%** Retired from paid work **39%** Other **0%** No response **5%** 



## Finally, please add any other comments you would like to make about your GP practice:

GPAQ-R © 2013 is reproduced with the kind permission of the University of Manchester & University of Cambridge. GPAQ incorporates the Primary Care Assessment Survey (PCAS); with permission from Dr Dana Gelb Safran creator of PCAS. www.gpaq.info